



OKLAHOMA HORSE RACING COMMISSION AUDIT REPORT OF GAMING OPERATIONS WILL ROGERS DOWNS AND REMINGTON PARK

Contract Audit

April 2021

Cindy Byrd, CPA
State Auditor & Inspector

OKLAHOMA HORSE RACING COMMISSION AUDIT REPORT OF GAMING OPERATIONS WILL ROGERS DOWNS AND REMINGTON PARK APRIL 2021



Cindy Byrd, CPA | State Auditor & Inspector

2300 N. Lincoln Blvd., Room 123, Oklahoma City, OK 73105 | 405.521.3495 | www.sai.ok.gov

May 12, 2021

TO THE MEMBERS OF THE OKLAHOMA HORSE RACING COMMISSION

Transmitted herewith is the Audit Report of Gaming Operations for Will Rogers Downs and Remington Park for the month of April 2021. The report is the result of our monitoring and data accumulation in accordance with the State Auditor and Inspector's contract with the Oklahoma Horse Racing Commission (OHRC) and Title 3A of the Oklahoma Statutes for Gaming.

The goal of the State Auditor and Inspector is to promote accountability and fiscal integrity in state and local government. Maintaining our independence as we provide this service to the taxpayers of Oklahoma is of utmost importance.

We wish to take this opportunity to express our appreciation for the assistance and cooperation extended to our Office during our engagement.

Sincerely,

CINDY BYRD, CPA

OKLAHOMA STATE AUDITOR & INSPECTOR



TABLE OF CONTENTS

	PAGE
STATE AUDITOR AND INSPECTOR LETTER	4
TOTAL GAMING REVENUE	5
COMPARISON OF PRIOR MONTH AND PRIOR YEAR	6
YEAR TO DATE GAMING TOTALS	7
WILL ROGERS DOWNS REVENUE	8
REMINGTON PARK REVENUE	9
PRIOR TWEI VE MONTH GRAPH	10



Cindy Byrd, CPA | State Auditor & Inspector

2300 N. Lincoln Blvd., Room 123, Oklahoma City, OK 73105 | 405.521.3495 | www.sai.ok.gov

TO THE MEMBERS OF THE OKLAHOMA HORSE RACING COMMISSION

We performed an audit in accordance with the OHRC Gaming Contract and Title 3A of the Oklahoma Statutes for Gaming. The information presented in this report is derived from gaming data obtained from the gaming vendors and licensees located at Will Rogers Downs and Remington Park for the month of April 2021.

Because our procedures do not constitute an audit conducted in accordance with generally accepted auditing standards, we do not express such an opinion on the information. This report relates only to this information and does not extend to any financial statements of the racetracks or racinos.

In planning and performing these procedures, we considered the internal control structure of the gaming departments; however, our procedures were substantially less in scope than the procedures we would have applied if we had been engaged to express an opinion on the internal controls. Accordingly, we do not express an opinion on their internal control structure.

Sincerely,

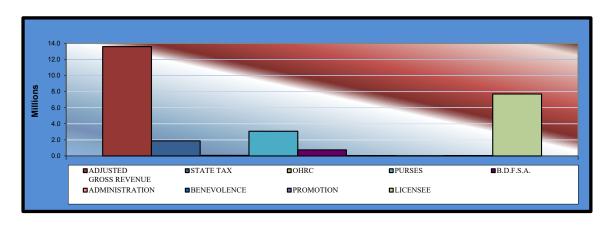
CINDY BYRD, CPA
OKLAHOMA STATE AUDITOR & INSPECTOR

May 12, 2021



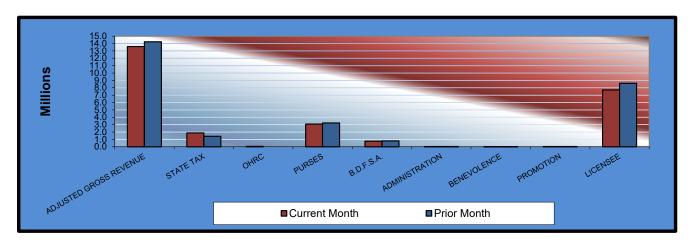
Gaming at Oklahoma Horse Racing Tracks Will Rogers Downs and Remington Park Total Gaming Revenue April 2021

	TOTAL	WILL ROGERS DOWNS	REMINGTON PARK
Gaming Days This Month	60	30	30
Adjusted Cross Payanus	¢12 501 404 92	¢1 004 206 45	¢11 507 000 20
Adjusted Gross Revenue	<u>\$13,591,404.83</u>	<u>\$1,994,396.45</u>	<u>\$11,597,008.38</u>
State Tax			
General Revenue Fund	225,465.68	23,932.76	201,532.92
Education Reform	1,653,414.91	175,506.89	1,477,908.02
Oklahoma Horse Racing Commission	67,957.02	9,971.98	57,985.04
Purse Fund			
<u>Purses</u>			
Thoroughbred	1,633,820.67	214,721.70	1,419,098.97
Quarterhorse	1,287,997.53	196,581.42	1,091,416.11
Paint & Appaloosa	155,151.68	21,842.38	133,309.30
Breeding Development Fund			
Special Account			
Thoroughbred	283,932.69	25,914.69	258,018.00
Quarterhorse	437,980.49	19,991.33	417,989.16
Paint & Appaloosa	36,623.66	2,221.26	34,402.40
Administration	40.000.07	0.400.07	47 004 00
Thoroughbred	19,669.27	2,468.07	17,201.20
Quarterhorse	17,702.34	2,221.26	15,481.08
Paint & Appaloosa	1,966.93	246.81	1,720.12
Benevolence Thereughbrod	9,834.64	1,234.04	8,600.60
Thoroughbred Quarterhorse	8,851.17	1,110.63	7,740.54
Paint & Appaloosa	983.45	123.39	860.06
Promotions	900.40	123.33	000.00
Thoroughbred	19,669.27	2,468.07	17,201.20
Quarterhorse	17,702.34	2,221.26	15,481.08
Paint & Appaloosa	1,966.93	246.81	1,720.12
Licensee	\$7,710,714.16	\$1,291,371.70	\$6,419,342.46



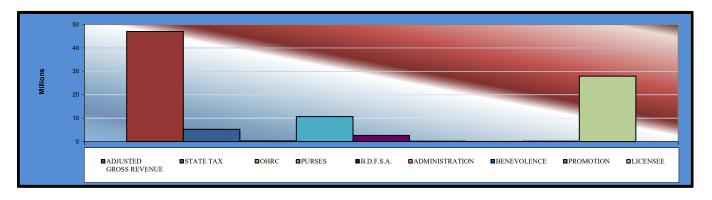
Gaming at Oklahoma Horse Racing Tracks Will Rogers Downs and Remington Park Comparison of Prior Month and Prior Year April 2021

	TOTAL	PRIOR	%	April	%
Gaming Days	<u>TOTAL</u> 60	<u>MONTH</u> 62	<u>CHANGE</u> -3.23%	2020 0	<u>CHANGE</u> 100.00%
Adjusted Gross Revenue	\$13,591,404.83	\$14,231,414.34	-4.50%	\$0.00	100.00%
State Tax					
General Revenue Fund	225,465.68	170,776.96	32.02%	0.00	100.00%
Education Reform	1,653,414.91	1,252,364.46	32.02%	0.00	100.00%
Oldskama Hama Baskan					
Oklahoma Horse Racing Commission	67,957.02	71,157.06	-4.50%	0.00	100.00%
Commission	07,957.02	71,157.00	-4.50%	0.00	100.00%
Purse Fund					
<u>Purses</u>					
Thoroughbred	1,633,820.67	1,715,258.13	-4.75%	0.00	100.00%
Quarterhorse	1,287,997.53	1,351,860.75	-4.72%	0.00	100.00%
Paint & Appaloosa	155,151.68	162,867.27	-4.74%	0.00	100.00%
Breeding Development Fund					
Special Account					
Thoroughbred	283,932.69	298,225.83	-4.79%	0.00	100.00%
Quarterhorse	437,980.49	460,274.81	-4.84%	0.00	100.00%
Paint & Appaloosa	36,623.66	38,481.12	-4.83%	0.00	100.00%
<u>Administration</u>					
Thoroughbred	19,669.27	20,651.12	-4.75%	0.00	100.00%
Quarterhorse	17,702.34	18,586.01	-4.75%	0.00	100.00%
Paint & Appaloosa	1,966.93	2,065.12	-4.75%	0.00	100.00%
Benevolence					
Thoroughbred	9,834.64	10,325.56	-4.75%	0.00	100.00%
Quarterhorse	8,851.17	9,293.00	-4.75%	0.00	100.00%
Paint & Appaloosa	983.45	1,032.55	-4.76%	0.00	100.00%
Promotions					
Thoroughbred	19,669.27	20,651.12	-4.75%	0.00	100.00%
Quarterhorse	17,702.34	18,586.01	-4.75%	0.00	100.00%
Paint & Appaloosa	1,966.93	2,065.12	-4.75%	0.00	100.00%
Licensee	\$7,710,714.16	\$8,606,892.34	-10.41%	\$0.00	100.00%



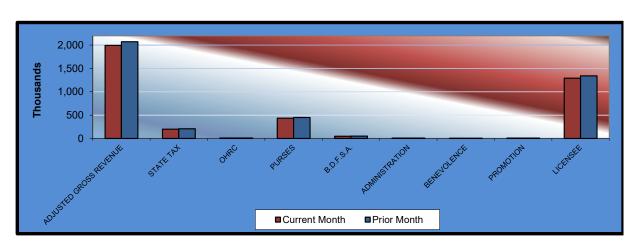
Gaming at Oklahoma Horse Racing Tracks Will Rogers Downs and Remington Park Year to Date Gaming Totals Comparison April 2021

	WILL ROGERS <u>DOWNS</u>	REMINGTON PARK	2021 TOTAL	2020 <u>TOTAL</u>	% CHANGE
Gaming Days This Year	117	117	234	153	52.94%
Adjusted Gross Revenue	\$6,849,190.16	\$40,197,401.04	\$47,046,591.20	\$30,034,957.34	56.64%
State Tax					
General Revenue Fund	82,190.27	544,737.64	626,927.91	360,419.49	73.94%
Education Reform	602,728.74	3,994,742.57	4,597,471.31	2,643,076.25	73.94%
Oklahoma Horse Racing Commission	34,245.94	200,987.00	235,232.94	150,174.79	56.64%
Purse Fund					
<u>Purses</u>					
Thoroughbred	737,400.94	4,928,903.40	5,666,304.34	3,542,339.72	59.96%
Quarterhorse	675,103.26	3,790,774.77	4,465,878.03	2,853,516.42	56.50%
Paint & Appaloosa	75,011.45	463,018.20	538,029.65	343,663.50	56.56%
Breeding Development Fund					
Special Account					
Thoroughbred	88,996.66	896,164.26	985,160.92	704,397.68	39.86%
Quarterhorse	68,654.57	1,451,786.11	1,520,440.68	968,547.28	56.98%
Paint & Appaloosa	7,628.29	119,488.57	127,116.86	81,010.25	56.91%
<u>Administration</u>					
Thoroughbred	8,475.88	59,744.29	68,220.17	43,556.29	56.63%
Quarterhorse	7,628.29	53,769.86	61,398.15	39,200.66	56.63%
Paint & Appaloosa	847.60	5,974.43	6,822.03	4,355.62	56.63%
Benevolence					
Thoroughbred	4,237.95	29,872.14	34,110.09	21,778.15	56.63%
Quarterhorse	3,814.14	26,884.93	30,699.07	19,600.33	56.63%
Paint & Appaloosa	423.78	2,987.21	3,410.99	2,177.81	56.62%
<u>Promotions</u>					
Thoroughbred	8,475.88	59,744.29	68,220.17	43,556.29	56.63%
Quarterhorse	7,628.29	53,769.86	61,398.15	39,200.66	56.63%
Paint & Appaloosa	847.60	5,974.43	6,822.03	4,355.62	56.63%
Licensee	\$4,434,850.63	\$23,508,077.08	\$27,942,927.71	\$18,170,030.53	53.79%



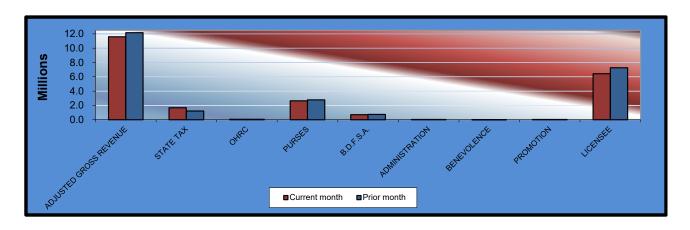
Gaming at Oklahoma Horse Racing Tracks Will Rogers Downs and Remington Park Will Rogers Downs Revenue April 2021

Will Rogers Downs	CURRENT MONTH	PRIOR MONTH	% <u>CHANGE</u>	April 2020	% <u>CHANGE</u>
Gaming Days	30	31	-3.23%	0	100.00%
Adjusted Cross Bayanus	\$1,994,396.45	¢2.072.445.20	-3.77%	\$0.00	100.00%
Adjusted Gross Revenue	\$1,994,390.43	\$2,072,445.20	-3.1170	\$0.00	100.00%
State Tax					
General Revenue Fund	23,932.76	24,869.33	-3.77%	0.00	100.00%
Education Reform	175,506.89	182,375.18	-3.77%	0.00	100.00%
Oldskama Harra Bastan					
Oklahoma Horse Racing Commission	9,971.98	10,362.22	-3.77%	0.00	100.00%
Commission	3,37 1.30	10,302.22	-3.7770	0.00	100.0070
Purse Fund					
Purses					
Thoroughbred	214,721.70	223,124.64	-3.77%	0.00	100.00%
Quarterhorse	196,581.42	204,274.45	-3.77%	0.00	100.00%
Paint & Appaloosa	21,842.38	22,697.15	-3.77%	0.00	100.00%
Breeding Development Fund	·	•			
Special Account					
Thoroughbred	25,914.69	26,928.83	-3.77%	0.00	100.00%
Quarterhorse	19,991.33	20,773.67	-3.77%	0.00	100.00%
Paint & Appaloosa	2,221.26	2,308.19	-3.77%	0.00	100.00%
Administration					
Thoroughbred	2,468.07	2,564.65	-3.77%	0.00	100.00%
Quarterhorse	2,221.26	2,308.19	-3.77%	0.00	100.00%
Paint & Appaloosa	246.81	256.47	-3.77%	0.00	100.00%
Benevolence					
Thoroughbred	1,234.04	1,282.33	-3.77%	0.00	100.00%
Quarterhorse	1,110.63	1,154.09	-3.77%	0.00	100.00%
Paint & Appaloosa	123.39	128.23	-3.77%	0.00	100.00%
Promotions					
Thoroughbred	2,468.07	2,564.65	-3.77%	0.00	100.00%
Quarterhorse	2,221.26	2,308.19	-3.77%	0.00	100.00%
Paint & Appaloosa	246.81	256.47	-3.77%	0.00	100.00%
Licensee	\$1,291,371.70	\$1,341,908.27	-3.77%	\$0.00	100.00%



Gaming at Oklahoma Horse Racing Tracks Will Rogers Downs and Remington Park Remington Park Revenue April 2021

Remington Park	CURRENT	PRIOR	%	April	%
Coming Dave	<u>MONTH</u> 30	<u>MONTH</u> 31	<u>CHANGE</u> -3.23%	2020 0	<u>CHANGE</u> 100.00%
Gaming Days	30	31	-3.23%	U	100.00%
Adjusted Gross Revenue	\$11,597,008.38	\$12,158,969.14	-4.62%	\$0.00	100.00%
State Tax					
General Revenue Fund	201,532.92	145,907.63	38.12%	0.00	100.00%
Education Reform	1,477,908.02	1,069,989.28	38.12%	0.00	100.00%
Oklahoma Horse Racing Commission	E7 00E 04	60 704 94	-4.62%	0.00	100.00%
Commission	57,985.04	60,794.84	-4.02%	0.00	100.00%
Purse Fund					
<u>Purses</u>					
Thoroughbred	1,419,098.97	1,492,133.49	-4.89%	0.00	100.00%
Quarterhorse	1,091,416.11	1,147,586.30	-4.89%	0.00	100.00%
Paint & Appaloosa	133,309.30	140,170.12	-4.89%	0.00	100.00%
Breeding Development Fund					
Special Account					
Thoroughbred	258,018.00	271,297.00	-4.89%	0.00	100.00%
Quarterhorse	417,989.16	439,501.14	-4.89%	0.00	100.00%
Paint & Appaloosa	34,402.40	36,172.93	-4.89%	0.00	100.00%
<u>Administration</u>					
Thoroughbred	17,201.20	18,086.47	-4.89%	0.00	100.00%
Quarterhorse	15,481.08	16,277.82	-4.89%	0.00	100.00%
Paint & Appaloosa	1,720.12	1,808.65	-4.89%	0.00	100.00%
<u>Benevolence</u>					
Thoroughbred	8,600.60	9,043.23	-4.89%	0.00	100.00%
Quarterhorse	7,740.54	8,138.91	-4.89%	0.00	100.00%
Paint & Appaloosa	860.06	904.32	-4.89%	0.00	100.00%
<u>Promotions</u>					
Thoroughbred	17,201.20	18,086.47	-4.89%	0.00	100.00%
Quarterhorse	15,481.08	16,277.82	-4.89%	0.00	100.00%
Paint & Appaloosa	1,720.12	1,808.65	-4.89%	0.00	100.00%
Licensee	\$6,419,342.46	\$7,264,984.07	-11.64%	\$0.00	100.00%



Gaming at Oklahoma Horse Racing Tracks Will Rogers Downs and Remington Park Prior Twelve Month Graph April 2021

